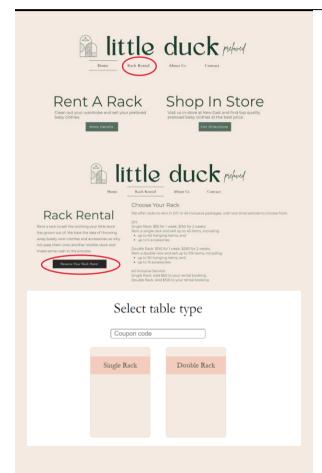


Making a Reservation - Website



Go to the little duck preloved website and click the "Rack Rental" tab at the top of the page.

Select "Reserve your Rack Here".


A window will open for you to Select your preferred Rack Option:

Single Rack: 45 items

40 hanging items & 5 items for shelf

Double Rack: 105 items

90 hanging items & 15 items for shelf



Select your Rack Mode:

DIY: Tag, Set Up & Pack Down your own items

or

All Inclusive: We tag, steam, set up & pack down your items for you

Select your preferred timeframe:

1 week rental period (5 shop days)

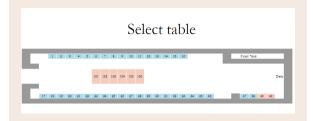
or

2 week rental period (10 shop days)

Select start date						
		10 / 2024				
	1	2	3	4	5	6
7	8	9	10	11	12	13
14	15	16	17	18	19	20
21	22	23	24	25	26	27
28	29	30	31	1	2	

Once you've selected your rack rental option, you will be presented with the calendar to choose a date that works for you to bring in your items.

We recommend booking your rack spot in advance to secure your spot.

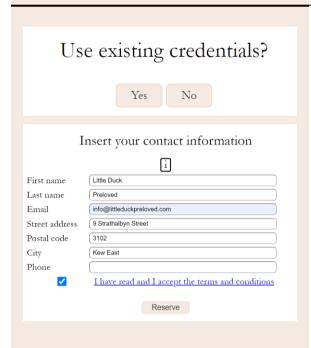


You are then presented with the option of choosing the rack you most prefer.

The racks highlighted in blue are the single racks.

The racks highlighted in peach are the double racks.

Depending on what you selected for your rack rental will reflect what applicable racks are remaining available.

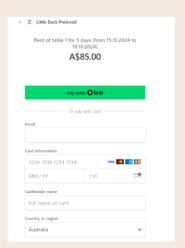


Once you've selected your preferred rack, you will be prompted to use existing credentials.

If you are familiar with the Zellr system, you can log in with your existing credentials to finalize the rental booking.

If you are new to zellr, please click no for existing credentials and fill out your basic contact information prompted.

Be sure to familiarize yourself with the Terms and Conditions that are provided, and if you agree tick the box and click reserve.



You will then be taken to a payment check out. Fill in your relevant details to ensure your booking is finalized.

Please note, if you have not processed payment at the time of booking, your booking will not be held.

Upon completion of payment, you will receive a confirmation email via Zellr of your upcoming rack booking.

Ensure you explore the reference guide we have provided you to support you in pricing and tagging your items using Zellr, ready to sell.

If you clicked DIY at the time of booking, and things change and you wish to explore the All inclusive option, please reach out to us via 0466 273 060 or info@littleduckpreloved.com at least 3 days prior to your rental start date and we can explore further arrangements.